SHEET SCHEDULE

- 1.0 EXISTING SITE
- 2.0 DEMOLITION AND PROTECTION PLAN
- TREE REMOVALS
- EROSION CONTROL PLAN
- 4.0 SITE PLAN
- 5.0 GRADING PLAN
- 6.0 UTILITY PLAN
- 6.1 STORM SCHEDULE
- 7.0 SECTION HEAVY RIPRAP OUTFALL AT SWALE
- 7.1 SECTION HEAVY RIPRAP AT EX. CONCRETE ENDWALL
- 7.2 SECTION STEPPED STONE REVETMENT
- 7.3 PLAYGROUND SURFACING DETAILS
- 7.4 TYPICAL PAVEMENT SECTIONS



City of Madison Department of Public Works PARKS DIVISION

City-County Building, Suite 104 210 Martin Luther King, Jr. Blvd. PO Box 2987 Madison, WI 53701-2987

play MADISON **PARKS**



PROJECT:

ESTHER BEACH PARK PHASE II **IMPROVEMENTS**

ESTHER BEACH PARK 2802 WAUNONA WAY MADISON, WI 53713

ESTHER BEACH PARK 2802 WAUNONA WAY MADISON, WI 53713

Although every effort has been made in preparing thes plans and checking them for accuracy, the contractor and subcontractors must check all details and dimensions of their trade and be responsible for the same.

ITEM	DATE				
Advertised by: SCL	09-23-16				
Approved by:	<i>xx-xx-xxx</i>				

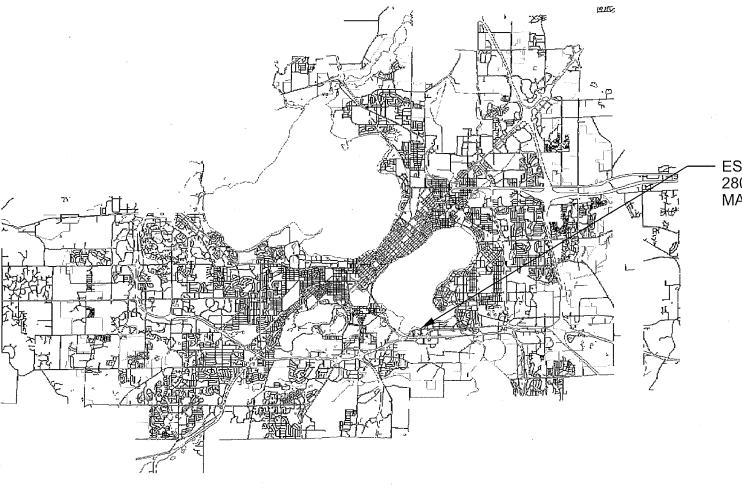
PUBLIC WORKS PROJECT #: 7806

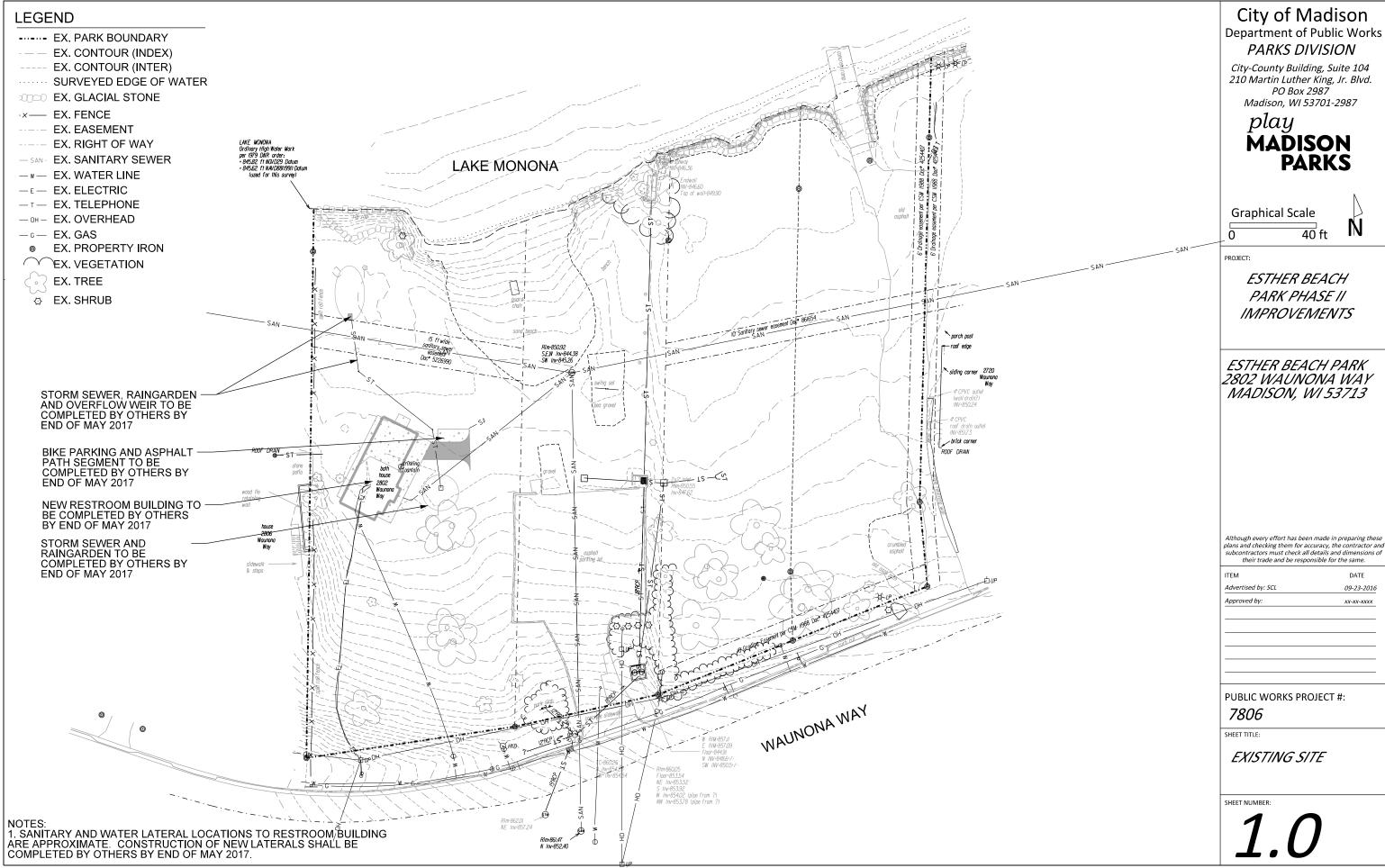
SHEET TITLE:

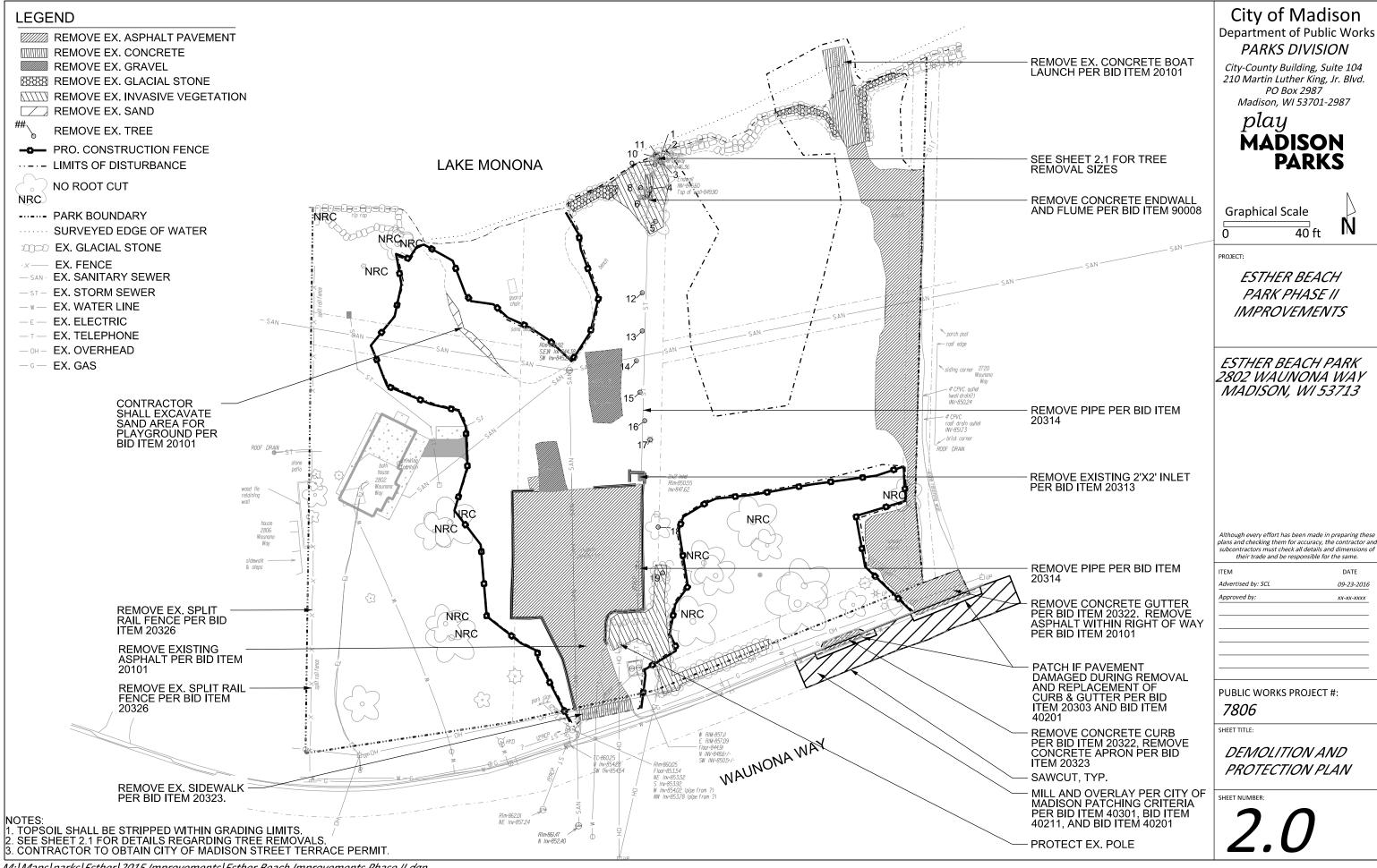
SHEET NUMBER:

ESTHER BEACH PARK PHASE II IMPROVEMENTS CONTRACT # 7806

17140-51-130:54250 17438-51-130:54250







TREE # CORRESPONDS TO NUMBER ON DEMOLITION PLAN, SHEET 3.0.

	Park 2016 Improvements						
	Tree Removals						
Tree #	Species	Size (DBH inche					
1	Unknown	5					
2	Unknown	9					
3	Cottonwood	24					
4	Willow	29					
5	Boxelder	6					
6	Unknown	4					
7	Unknown	5					
8	Unknown	9					
9	Unknown	13					
10	Unknown	8					
11	Unknown	12					
12	Juniper	4					
13	Crabapple	5					
14	Crabapple	5					
15	Crabapple	5					
16	Juniper	5					
17	Juniper	5					
18	Maple	20					
19	Oak	4					

City of Madison Department of Public Works PARKS DIVISION

City-County Building, Suite 104 210 Martin Luther King, Jr. Blvd. PO Box 2987 Madison, WI 53701-2987

play
MADISON
PARKS

Graphical Scale

40 1

PROJECT:

ESTHER BEACH PARK PHASE II IMPROVEMENTS

ESTHER BEACH PARK 2802 WAUNONA WAY MADISON, WI 53713

Although every effort has been made in preparing these plans and checking them for accuracy, the contractor and subcontractors must check all details and dimensions of their trade and be responsible for the same.

Approved by:

XX-XX-XXXX

DATE

Approved by:

XX-XX-XXXX

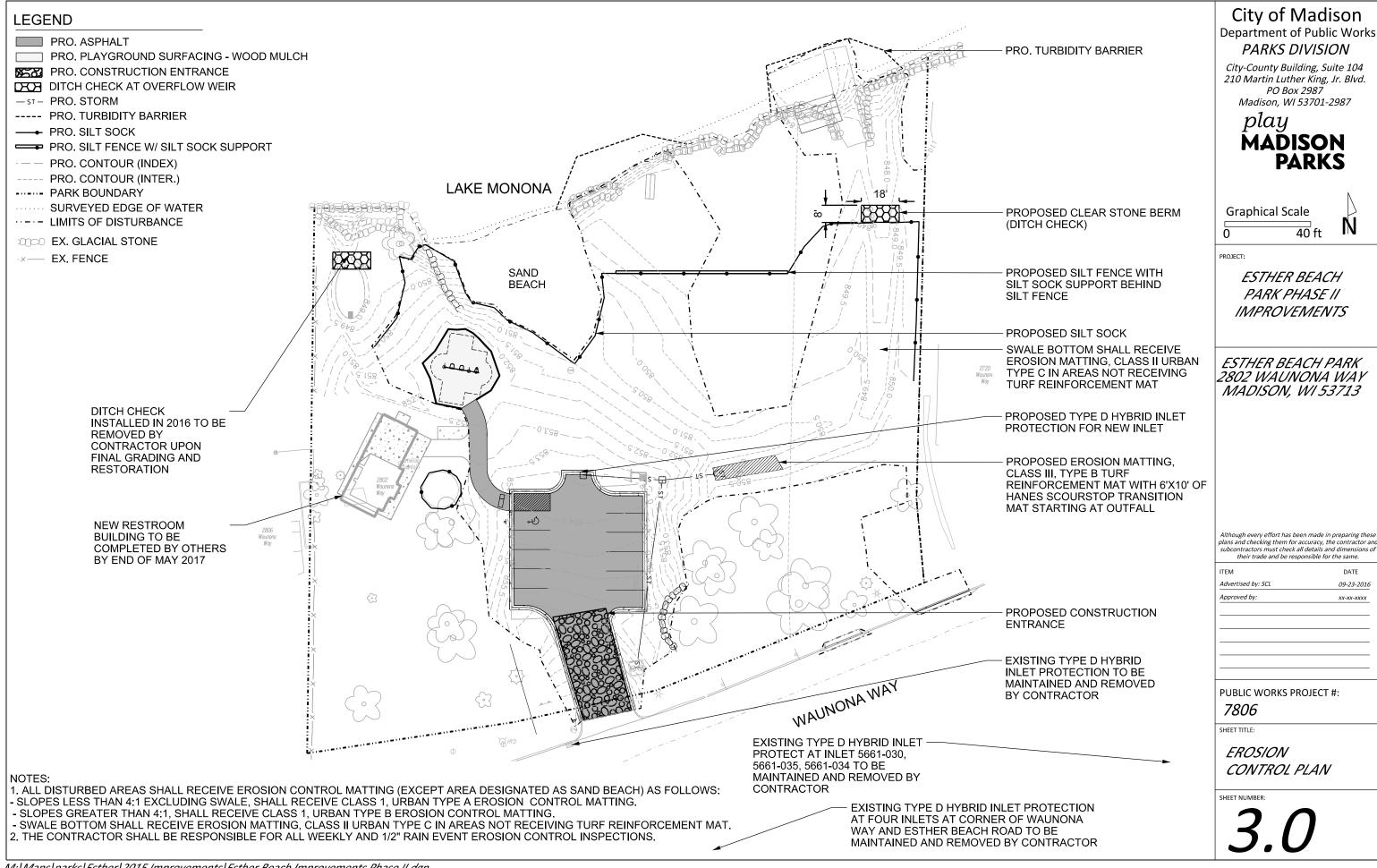
PUBLIC WORKS PROJECT #:

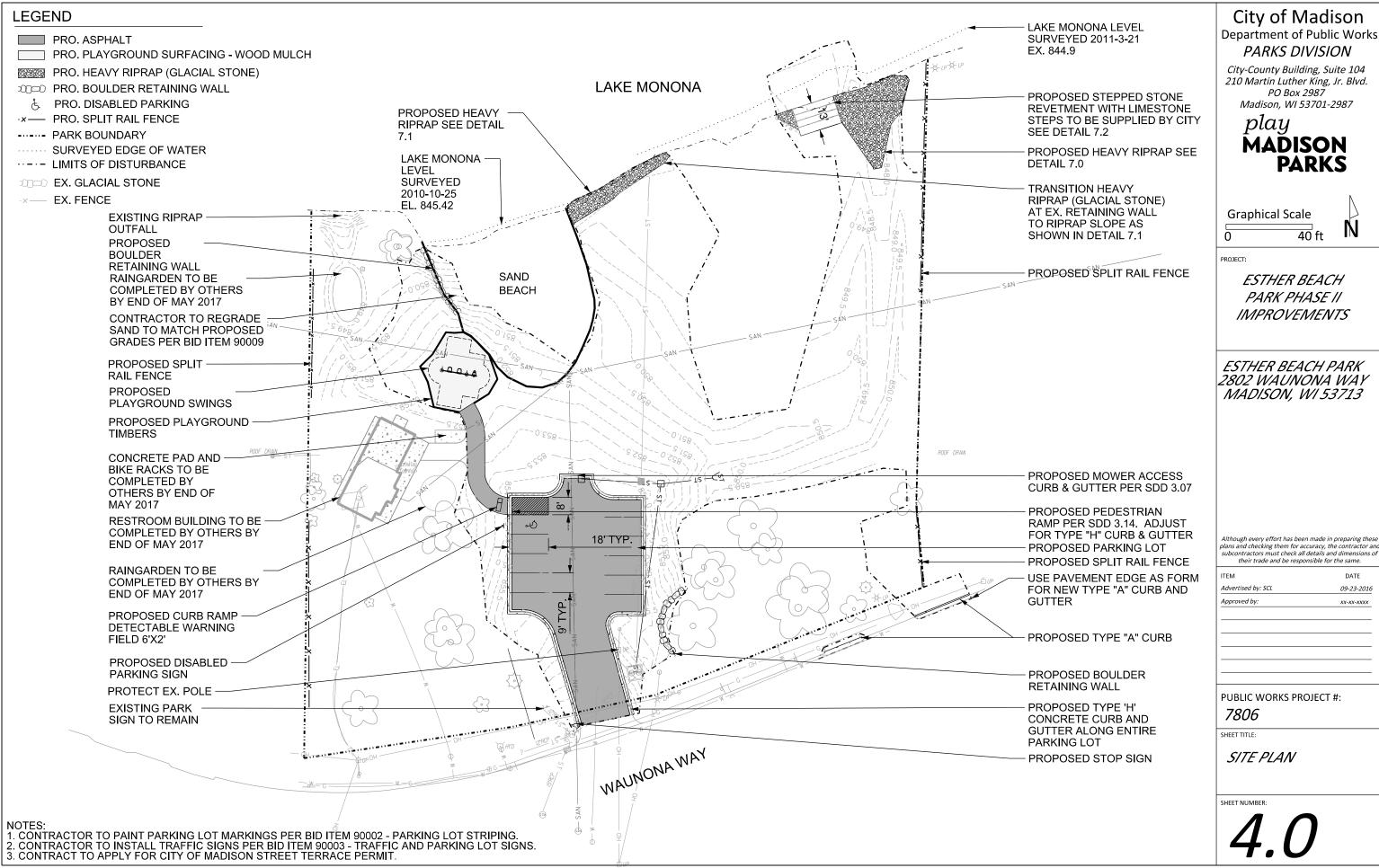
7806

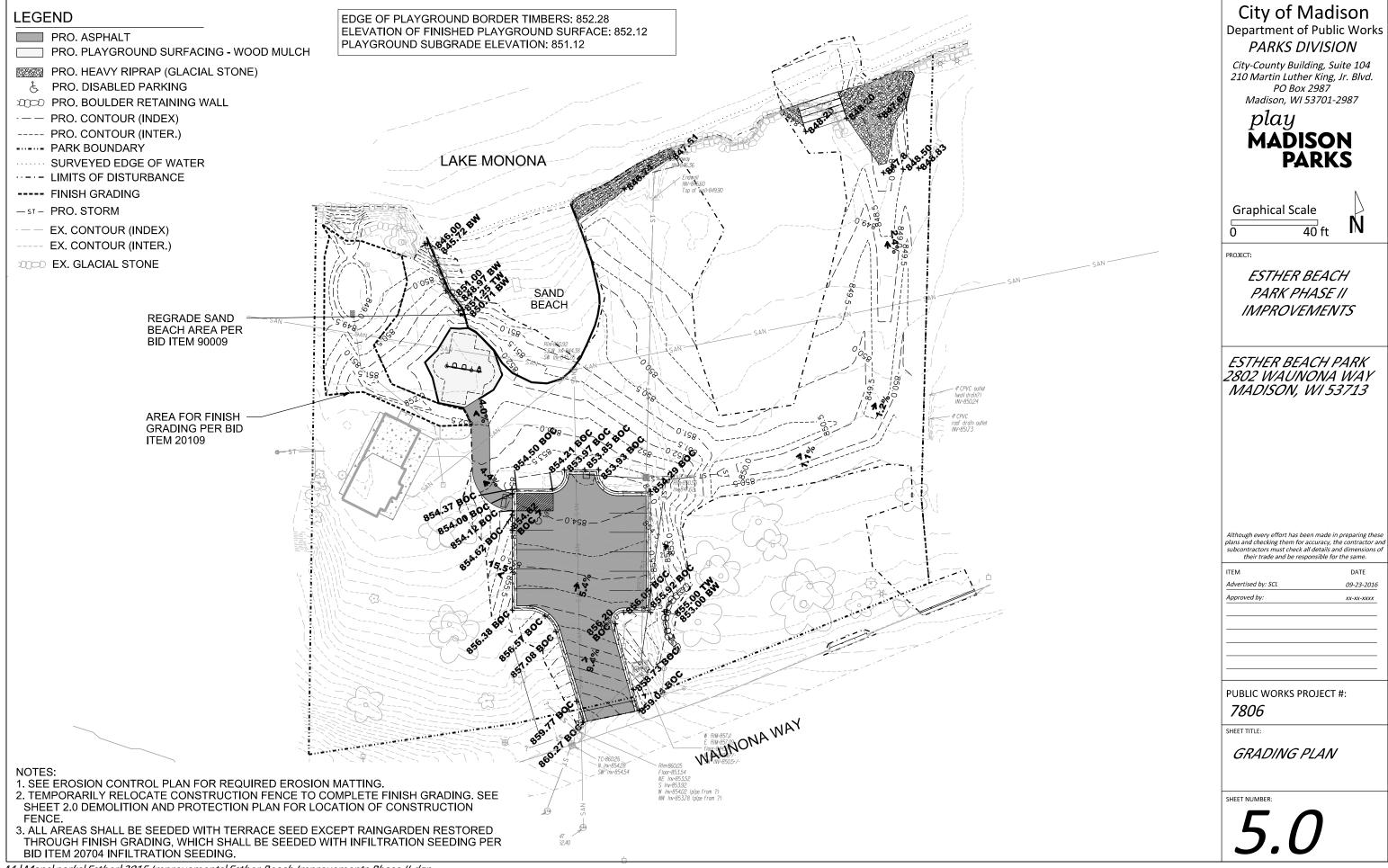
SHEET TITLE:

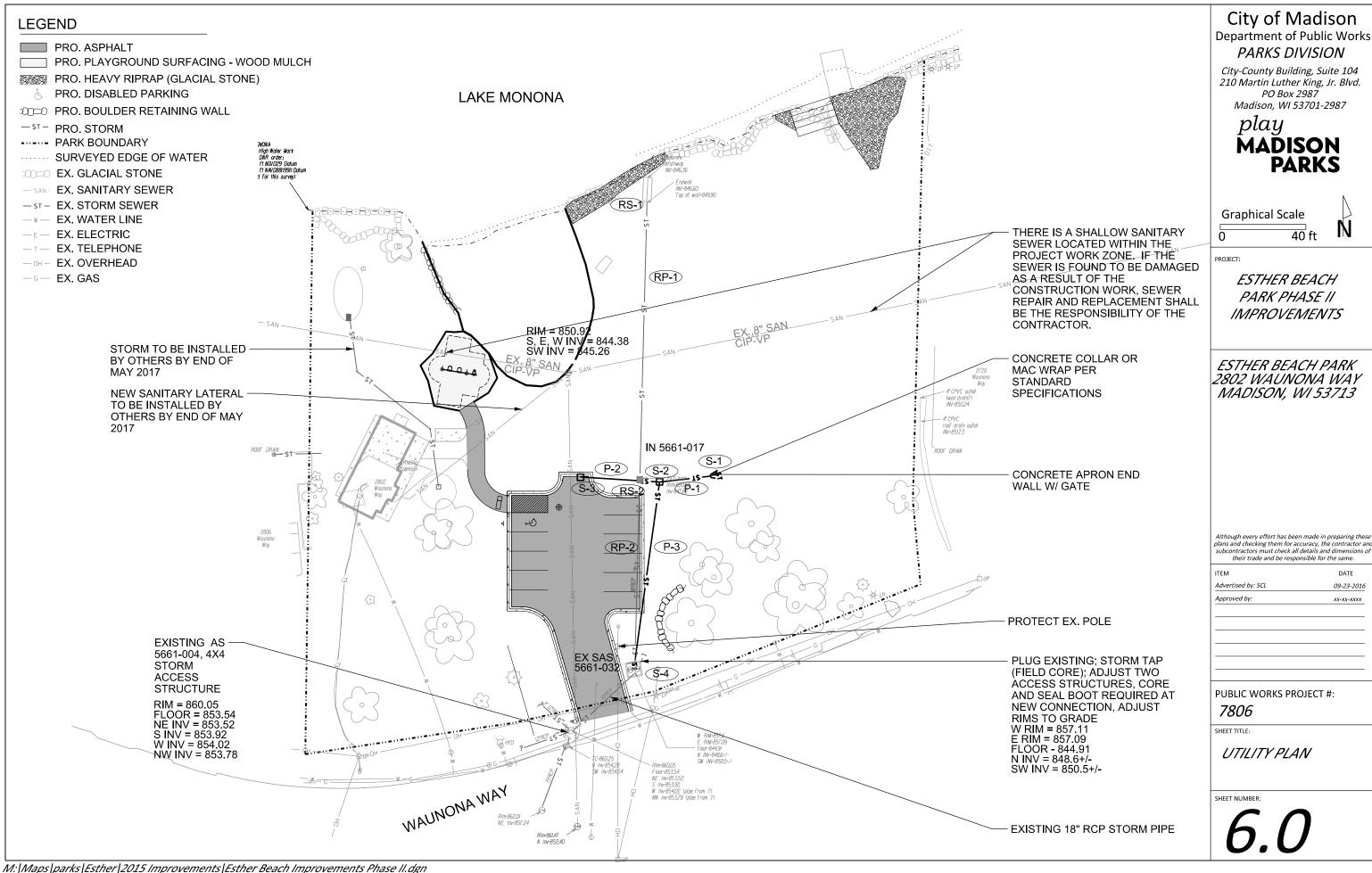
TREE REMOVALS

SHEET NUMBE









SIOR	KIVI SEV	VER SCH	HEDULE	I											
STRUCTU	RES					PIPES									
STRUC.	TYPE	TOP OF	ELEVATION INVERT	DEPTH	NOTES	PIPE	FROM	то	PLAN	PIPE	DISCH.	INLET	SLOPE	PIPE	TYPE
NO.		CASTING				NO.	(DNSTM)	(UPSTM)	LGTH (FT)	LGTH (FT)	E.I.	E.I.	(%)	SIZE	
S-1	18" RCP AE	N/A	850	N/A	WITH GATE	P-1	S-1	S-2	24	24	850.00	850.10	0.42%	18"	Type III
S-2	3x3 SAS	853.40	850.10	3.30	R-1878-A10L - FP	P-2	S-2	S-3	35	35	850.12	850.85	2.09%	12"	Type III
S-3	H INLET	853.41	850.85	2.56	R-1878-B7G - FP	P-3	S-2	S-4	88	88	850.11	850.59	0.55%	18"	Type III
S-4	TAP	857.55	850.59	6.96	EXISTING (857.11 W & ADJUST SAS 857.09E)										
		1071175 75114	244.0					PE REMOVAL							
STORMS	EWER STRU	JCTURE REMO	<u>DVALS</u>			PIPE	REMOVE	REMOVE	LENGTH	PAID	SIZE	TYPE	NOTES		
						REMOVAL NO	. FROM	ТО	(FT)	(Y/N)					
REMOVAL NO.	ID NO.	SAS TYPE	RIM	ELEVATION INVER	NOTES	RP-1	RS-1	RS-2	130	Υ	18"	RCP	-		
RS-1		ENDWALL	TOP OF WALL (849.90)	846.60	REMOVE	RP-2	RS-2	SS 5661-032	87	Υ	18"	RCP	-		
RS-2	IN 5661-017	INLET	850.55		REMOVE										
STANDAR	D NOTES:														

- ABBREVIATIONS: AE = APRON ENDWALL; RCP = REINFORCED CONCRETE PIPE; HERCP = HORIZONTAL ELLIPTICAL REINFORCED CONCRETE PIPE; DNA = DOES NOT APPLY; SAS = SEWER ACCESS STRUCTURE; LP = LOW POINT INLET STRUCTURE; FP = FIELD POURED STRUCTURE; TR = TOP OF CONCRETE ROOF; NCM = NO CROWN MATCH FOR PIPES
- APPROXIMATE DISCHARGE E.I. GIVEN, ADJUST E.I. AND PIPE SLOPE IN THE FIELD.
- '- TOP OF CASTING GRADE GIVEN IS THE TOP OF CURB FOR INLET STRUCTURES AND THE FLOWLINE OF THE CLOSED CASTING FOR SAS'S
- '- TOP OF CONCRETE ROOF (TR) IS 1.25' BELOW TOP OF CASTING UNLESS OTHERWISE NOTED.
- '- ALL REINFORCED CONCRETE PIPES TO BE CLASS III UNLESS OTHERWISE NOTED.
- '- SURVEYOR TO CONFIRM THAT ALL INLET STATION / OFFSETS LINE UP WITH PROPOSED CURB AND GUTTER.
- ALL STRUCTURES CALLED OUT AS FIELD POURED (= FP) SHALL BE FIELD POURED. ALL OTHER STRUCTURES (NOT INDICATED AS FIELD POURED) SHALL BE SUBMITTED TO CITY ENGINEERING FOR APPROVAL IF PRECAST STRUCTURES ARE PREFERRED. CONTACT PHIL GAEBLER OF CITY ENGINEERING AT (608) 266-4059 FOR PRECAST APPROVALS, OR FAX SHOP DRAWINGS TO (608) 264-9275.

City-County Building, Suite 104 210 Martin Luther King, Jr. Blvd. PO Box 2987 Madison, WI 53701-2987

play
MADISON
PARKS

PROJECT:

ESTHER BEACH PARK PHASE II IMPROVEMENTS

ESTHER BEACH PARK 2802 WAUNONA WAY MADISON, WI 53713

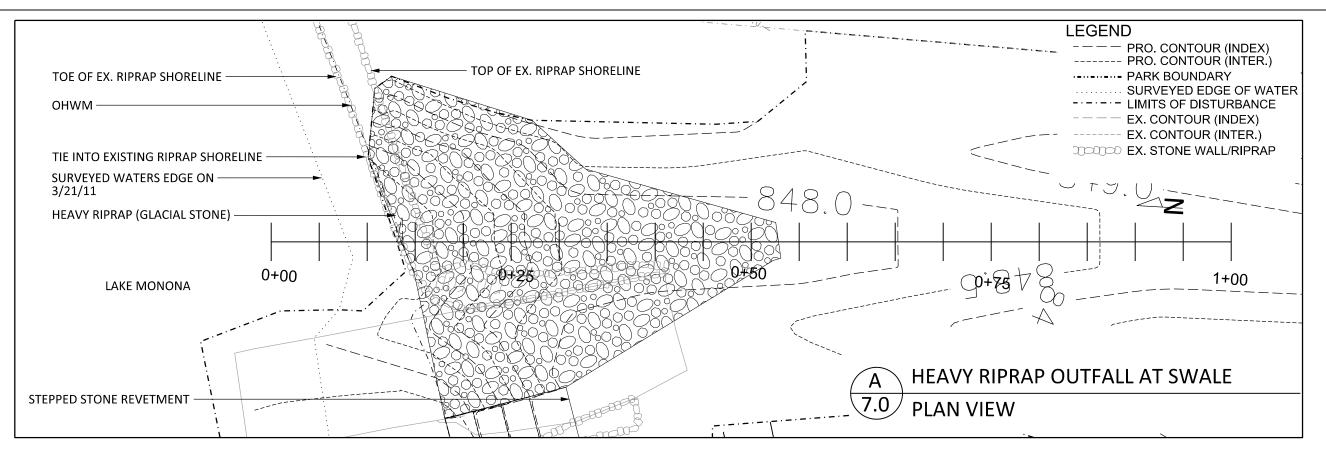
Although every effort has been made in preparing these plans and checking them for accuracy, the contractor and subcontractors must check all details and dimensions of their trade and be responsible for the same.

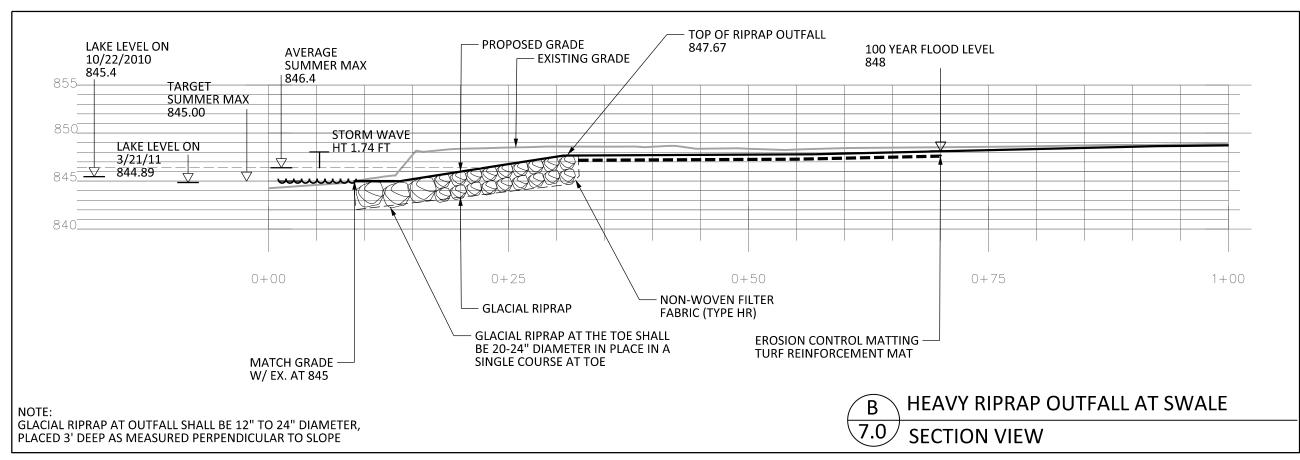
PUBLIC WORKS PROJECT #: 7806

SHEET TITLE:

STORM SCHEDULE

SHEET NUMBE





City-County Building, Suite 104 210 Martin Luther King, Jr. Blvd. PO Box 2987 Madison, WI 53701-2987

play MADISON PARKS

Graphical Scale

10 ft

PROJECT:

ESTHER BEACH PARK PHASE II IMPROVEMENTS

ESTHER BEACH PARK 2802 WAUNONA WAY MADISON, WI 53713

Although every effort has been made in preparing these plans and checking them for accuracy, the contractor and subcontractors must check all details and dimensions of their trade and be responsible for the same.

ITEM DATE

Advertised by: SCL 09-23-2016

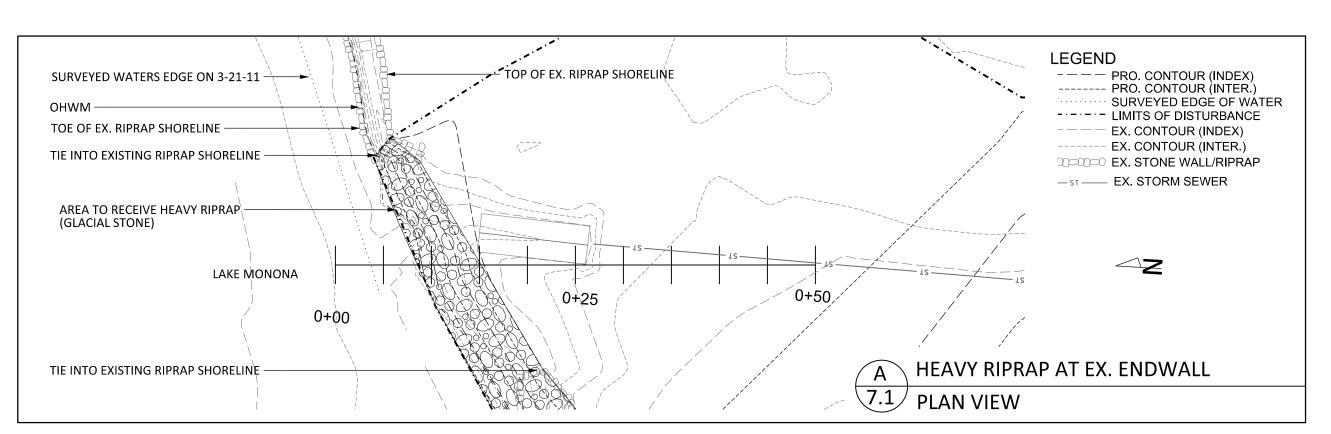
Approved by: xx-xx-xxxx

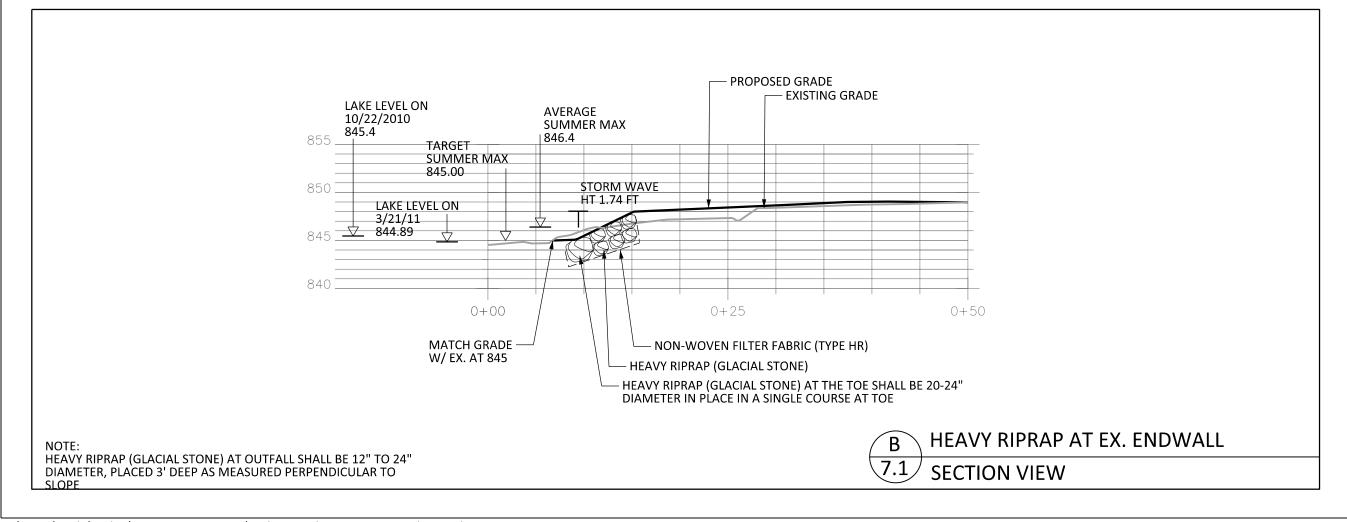
PUBLIC WORKS PROJECT #: 7806

SHEET TITLE:

SECTION - HEAVY RIPRAP OUTFALL AT SWALE

SHEET NUM





City-County Building, Suite 104 210 Martin Luther King, Jr. Blvd. PO Box 2987 Madison, WI 53701-2987

play MADISON PARKS

Graphical Scale

40

ale 40 ft

PROJECT:

ESTHER BEACH PARK PHASE II IMPROVEMENTS

ESTHER BEACH PARK 2802 WAUNONA WAY MADISON, WI 53713

Although every effort has been made in preparing these plans and checking them for accuracy, the contractor and subcontractors must check all details and dimensions of their trade and be responsible for the same.

ITEM DATE

Advertised by: SCL 09-23-2016

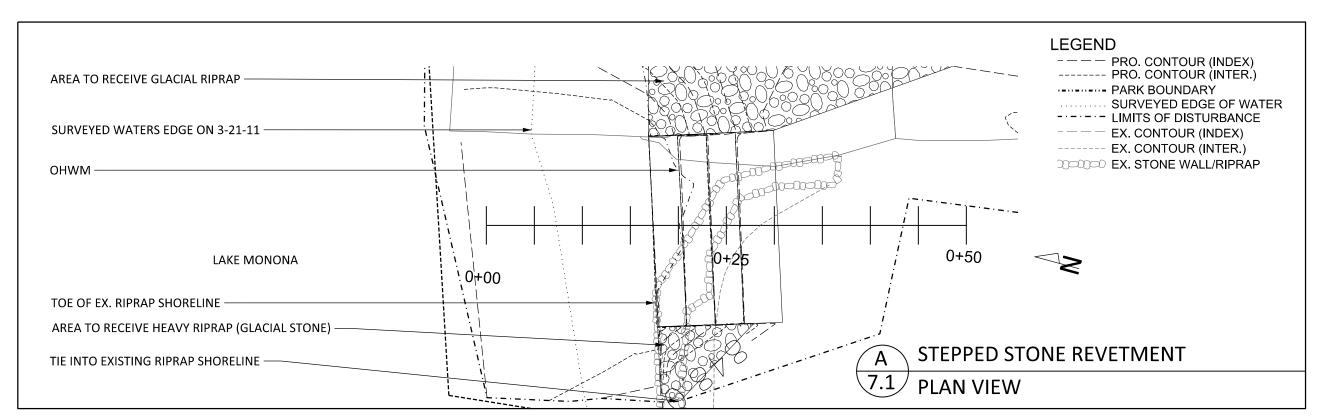
Approved by: xx-xx-xxxx

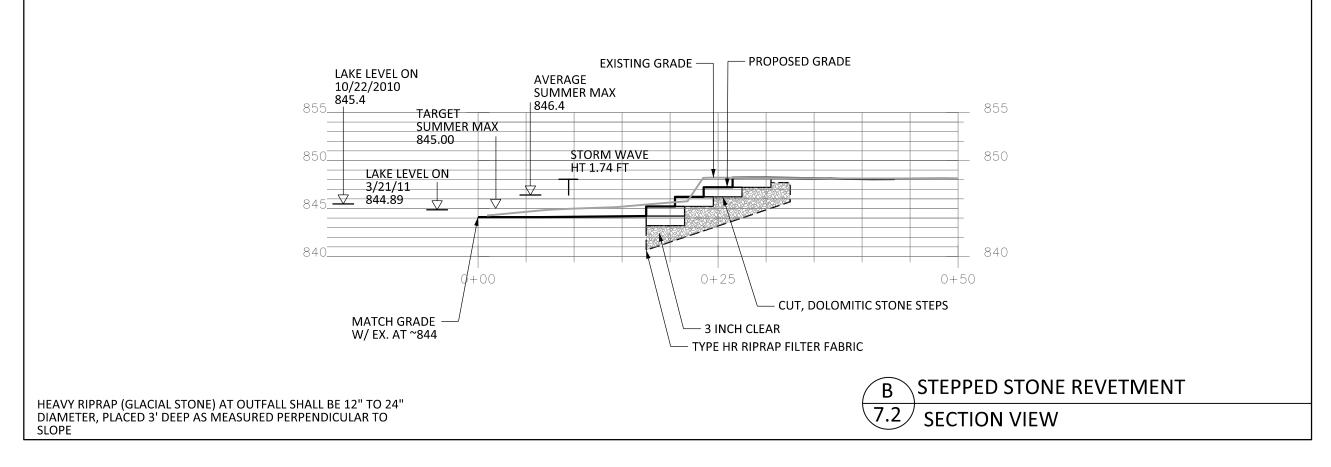
PUBLIC WORKS PROJECT #: 7806

SHEET TITI

SECTION - HEAVY RIPRAP AT EX. CONCRETE ENDWALL

SHEET NUMBER:





City-County Building, Suite 104 210 Martin Luther King, Jr. Blvd. PO Box 2987 Madison, WI 53701-2987

play MADISON PARKS

Graphical Scale

0 10 ft

PROJECT:

ESTHER BEACH PARK PHASE II IMPROVEMENTS

ESTHER BEACH PARK 2802 WAUNONA WAY MADISON, WI 53713

Although every effort has been made in preparing these plans and checking them for accuracy, the contractor and subcontractors must check all details and dimensions of their trade and be responsible for the same.

ITEM DATE

Advertised by: SCL 09-23-2016

Approved by: xx-xx-xxxx

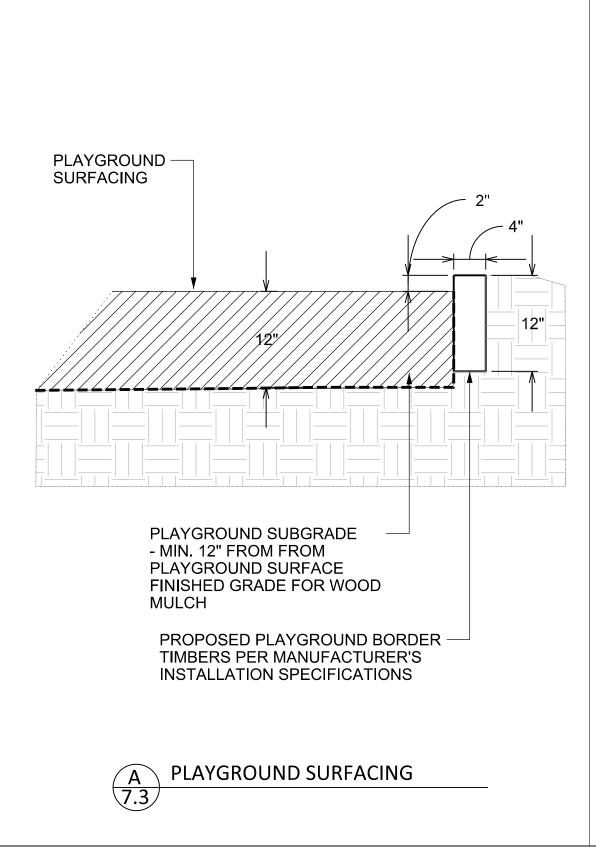
PUBLIC WORKS PROJECT #:

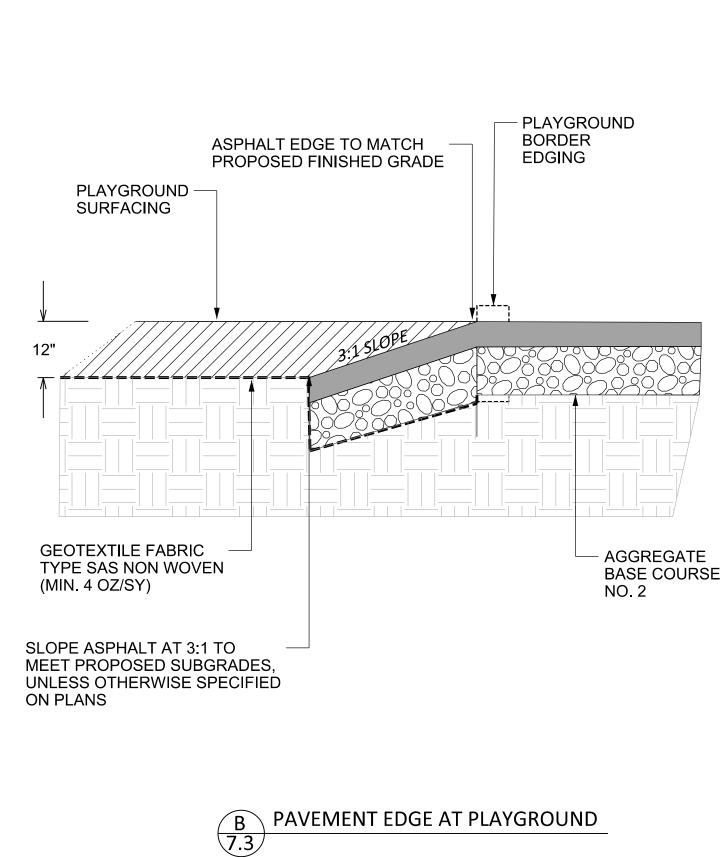
7806

SHEET TITLE:

SECTION - STEPPED STONE REVETMENT

SHEET NUMI





City-County Building, Suite 104 210 Martin Luther King, Jr. Blvd. PO Box 2987 Madison, WI 53701-2987

play
MADISON
PARKS

Graphical Scale
0 1 ft

PROJECT:

ESTHER BEACH PARK PHASE II IMPROVEMENTS

ESTHER BEACH PARK 2802 WAUNONA WAY MADISON, WI 53713

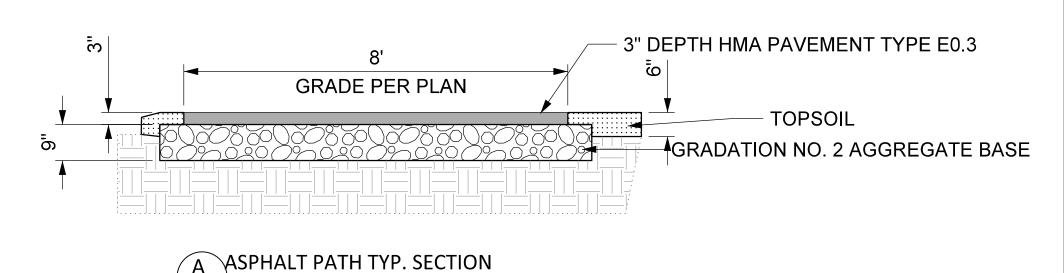
Although every effort has been made in preparing these plans and checking them for accuracy, the contractor and subcontractors must check all details and dimensions of their trade and be responsible for the same.

PUBLIC WORKS PROJECT #: 7806

SHEET TITLE:

DETAIL -PLAYGROUND SURFACING

SHEET NUMB





City-County Building, Suite 104 210 Martin Luther King, Jr. Blvd. PO Box 2987 Madison, WI 53701-2987

play MADISON PARKS

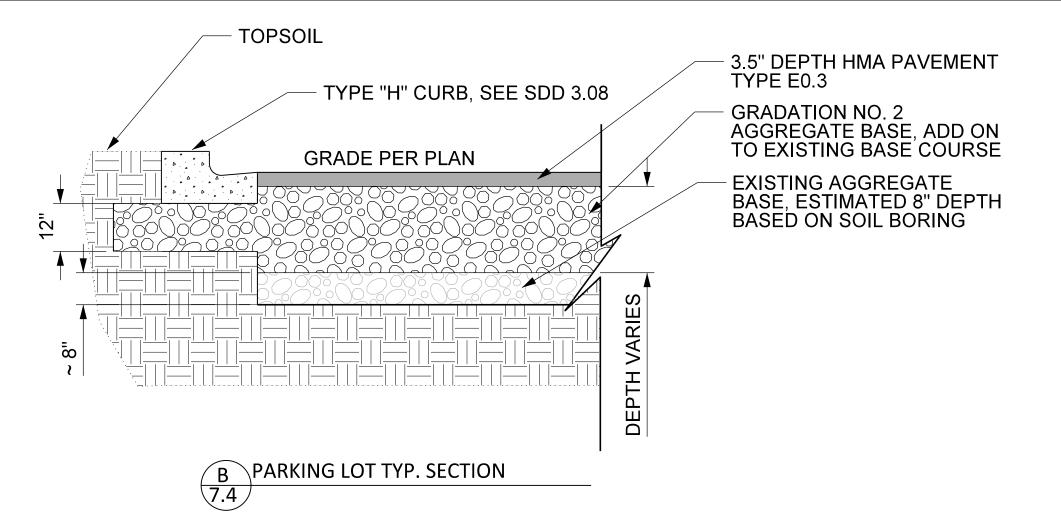
Graphical Scale

) 2 ft

PROJECT:

ESTHER BEACH PARK PHASE II IMPROVEMENTS

ESTHER BEACH PARK 2802 WAUNONA WAY MADISON, WI 53713



Although every effort has been made in preparing these plans and checking them for accuracy, the contractor and subcontractors must check all details and dimensions of their trade and be responsible for the same.

PUBLIC WORKS PROJECT #:

7806

SHEET TITI

TYPICAL PAVEMENT
SECTIONS

SHEET NUMBI